

58.3

Average:

Appendix I - Construction Noise Monitoring Results

Construction Noise Monitoring Stations: Chun Sing House, Tin Ma Court (NM-2)

Date	Weather	Start Time			dB(A)		
Date	weather	Start Time	Leq	L10	L90	Leq(30min)	
2 Oct 2024		15:00	70.5	71.1	69.0		
	Fine	15:05	70.1	71.6	68.6		
		15:10	69.8	71.3	68.3	69.6	
2 Oct 2024	rine	15:15	69.5	71.0	68.0	09.0	
		15:20	68.7	70.2	67.2		
		15:25	69.0	70.5	67.5		
		15:05	71.3	72.8	70.8		
		15:10	69.5	71.0	68.0		
7 Oct 2024	Fine	15:15	70.5	72.0	69.0	70.3	
/ Oct 2024	rine	15:20	69.8	70.3	68.3	70.3	
		15:25	70.9	71.4	69.4		
		15:30	69.1	70.6	68.6		
	Fine	14:25	71.9	73.4	70.4		
		14:30	71.8	73.3	70.3		
18 Oct 2024		14:35	70.5	72.0	68.0	70.5	
18 Oct 2024		14:40	69.5	71.0	67.0	70.5	
		14:45	69.8	71.3	68.3		
		14:50	68.5	71.0	66.0		
		13:30	72.0	73.5	70.5		
		13:35	71.8	73.3	70.3		
24 Oct 2024	Fine	13:40	71.6	73.1	70.1	71.4	
24 Oct 2024		13:45	70.9	72.4	69.4	/1:4	
		13:50	70.5	73.0	69.0		
		13:55	71.7	73.2	70.2		
		14:00	69.2	70.2	68.3		
		14:05	70.1	71.3	69.2		
30 Oct 2024	Fine	14:10	68.9	69.4	67.1	69.7	
30 OCI 2024	rine	14:15	70.2	71.6	69.1	07.7	
		14:20	70.0	71.0	68.2		
		14:25	69.9	70.2	68.1		
					Min:	69.6	
					Max:	71.4	
					Average:	70.3	

Construction Noise Monitoring Stations: Grace Methodist Church Kindergarten (NM-3)

Date	Weather	Start Time		dB(A)			
Date	weather	Start Time	Leq	L10	L90	Leq(30min)	
2 Oct 2024		14:15	58.3	59.8	56.8		
		14:20	59.6	61.1	58.1		
	Fine	14:25	59.2	60.7	57.7	59.0	
2 Oct 2024	Tille	14:30	58.5	60.0	57.0	37.0	
		14:35	58.6	60.1	57.1		
		14:40	59.7	61.2	58.2		
		14:25	57.9	59.4	56.4		
		14:30	58.3	59.8	56.8		
7 Oct 2024	Fine	14:35	58.6	59.1	57.1	58.2	
/ Oct 2024	Tille	14:40	57.8	58.3	56.3	36.2	
		14:45	58.5	59.0	57.0		
		14:50	57.9	59.4	56.4		
	Fine	13:40	58.5	60.0	56.0		
		13:45	59.5	61.0	57.0		
18 Oct 2024		13:50	58.7	60.2	57.2	59.2	
18 Oct 2024		13:55	59.6	61.1	58.1	37.2	
		14:00	58.9	60.4	57.4		
		14:05	59.7	61.2	58.2		
		14:16	59.5	61.0	58.0		
	Fine	14:21	58.9	60.4	57.4		
24 Oct 2024		14:26	59.6	61.1	58.1	59.0	
24 Oct 2024	Tille	14:31	58.7	60.2	57.2	37.0	
		14:36	59.5	61.0	57.0		
		14:41	57.5	59.0	56.0		
		14:56	57.8	58.8	56.7		
		15:01	58.1	59.4	57.1		
30 Oct 2024	Fine	15:06	55.2	56.2	54.2	56.2	
30 OCI 2024	Fine	15:11	55.1	56.3	54.2	30.2	
		15:16	54.1	55.4	53.1		
		15:21	55.0	56.5	54.2		
					Min:	56.2	
					Max:	59.2	



68.1

Average:

71.1

Appendix I - Construction Noise Monitoring Results

Construction Noise Monitoring Stations: Block 6, Tsui Chuk Garden (NM-4)

Date	Weather	Start Time	dB(A)					
Date	weather	Start Time	Leq	L10	L90	Leq(30min)		
2 Oct 2024		11:00	53.1	54.6	51.6			
		11:05	53.5	55.0	52.0			
	Fine	11:10	54.6	56.1	53.1	53.8		
2 OCI 2024	Time	11:15	53.5	55.0	52.0	33.8		
		11:20	54.0	55.5	52.5			
		11:25	54.1	55.6	52.6			
		10:35	54.6	56.1	53.1			
		10:40	53.5	55.0	52.0			
7 Oct 2024	Fine	10:45	54.5	56.0	53.0	54.4		
/ Oct 2024	Time	10:50	54.9	56.4	53.4	34.4		
		10:55	54.6	56.1	53.1			
		11:00	54.4	55.9	52.9			
	Fine	10:45	54.9	56.4	53.4			
		10:50	54.5	56.0	52.0			
18 Oct 2024		10:55	53.9	55.4	52.4	54.5		
18 Oct 2024		11:00	54.9	56.4	53.4	34.3		
		11:05	53.6	55.1	52.1			
		11:10	54.9	56.4	53.4			
		10:30	54.6	56.1	53.1			
	Fine	10:35	54.7	56.2	53.2			
24 Oct 2024		10:40	54.9	56.4	53.4	54.3		
24 OCI 2024		10:45	53.8	55.3	52.3	34.3		
		10:50	53.1	54.6	51.6			
		10:55	54.6	56.1	53.1			
		10:45	62.5	64.1	61.5			
		10:50	63.5	65.5	62.1			
30 Oct 2024	C	10:55	63.0	65.9	62.0	62.8		
30 Oct 2024	Sunny	11:00	64.1	67.6	63.2	02.8		
		11:05	62.5	64.5	61.1			
		11:10	60.0	62.6	58.1			
					Min:	53.8		
					Max:	62.8		
					Average:	56.0		

Construction Noise Monitoring Stations: Road pavement near Wang King House, Tin Wang Court (NM-4a)

Date Wea	Weather	Start Time	Leq	L10	L90	Leq(30min)	With Free-Fie Correction	
		13:25	67.3	68.8	65.8	67.6	70.6	
		13:30	66.9	68.4	65.3			
2 Oct 2024	Fine	13:35	67.5	69.0	66.0			
2 Oct 2024	rine	13:40	68.7	70.2	67.2			
		13:45	66.8	68.0	65.2			
		13:50	67.9	69.4	66.4			
		13:35	67.8	69.3	66.3			
		13:40	68.8	70.3	67.3		71.6	
7 Oct 2024	Fine	13:45	69.8	71.3	68.3	68.6		
/ Oct 2024	rine	13:50	68.5	70.0	67.0	08.0		
		13:55	67.5	69.0	66.0			
		14:00	68.9	70.4	67.4			
		12:45	69.5	71.0	68.0	68.9	71.9	
	Fine	12:50	68.5	70.0	67.0			
18 Oct 2024		12:55	67.8	69.3	66.3			
18 OCI 2024		13:00	68.9	70.4	67.4			
		13:05	69.6	71.1	68.1			
		13:10	68.7	70.2	67.2			
		11:30	70.5	73.0	69.0		72.2	
		11:35	69.8	71.3	68.3			
24 Oct 2024	Eina	11:40	68.1	69.6	66.6	60.2		
24 Oct 2024	Fine	11:45	68.5	70.0	67.0	69.2		
		11:50	69.5	71.0	68.0			
		11:55	68.3	69.8	66.8			
		11:30	66.5	68.5	64.5			
	Fine	11:35	67.1	69.4	65.4	66.1		
30 Oct 2024		11:40	65.5	67.6	65.0		69.1	
30 Oct 2024		11:45	65.1	67.9	64.1		69.1	
		11:50	66.3	68.9	64.5			
		11:55	66.0	68.0	64.2			
					Min:	66.1	69.1	
					Max:	69.2	72.2	



Appendix I - Construction Noise Monitoring Results

Construction Noise Monitoring Stations: Wo Tin House, Shatin Pass Estate (NM-5)

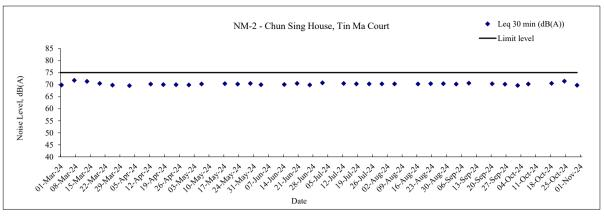
Date	Weather	Start Time			dB(A)			
Date	weather	Start Time	Leq	L10	L90	Leq(30min)		
2 Oct 2024	Fine	9:20	67.5	69.0	66.0			
		9:25	68.9	69.4	67.4			
		9:30	67.3	68.8	66.8	67.9		
2 OCI 2024	Tine	9:35	68.4	69.9	67.9	07.9		
		9:40	67.7	68.3	66.2			
		9:45	67.6	68.1	66.1			
		9:15	69.5	71.0	68.0			
		9:20	68.9	70.4	67.4			
7 Oct 2024	Fine	9:25	68.6	70.1	67.7	68.7		
/ Oct 2024	Tine	9:30	67.8	69.3	66.3	08.7		
		9:35	69.0	70.5	67.5			
		9:40	68.5	70.0	67.0			
	Fine	9:15	69.7	71.2	68.2			
		9:20	68.9	70.4	67.3			
18 Oct 2024		9:25	69.2	70.4	67.7	69.8		
10 001 2024		9:30	69.5	71.0	67.0	07.0		
		9:35	70.2	71.7	68.7			
		9:40	70.9	72.4	69.4			
		9:00	68.7	70.2	67.2			
		9:05	68.3	69.8	66.8			
24 Oct 2024	Fine	9:10	68.5	70.0	67.0	68.6		
24 001 2024	Tine	9:15	69.3	70.8	67.8	00.0		
		9:20	68.7	70.2	67.2			
		9:25	68.2	69.7	66.7			
		9:00	64.5	66.0	63.1			
		9:05	63.1	64.6	62.4			
30 Oct 2024	0 Jan 1900	9:10	62.1	63.4	60.1	63.1		
30 001 2024	0 3411 1700	9:15	62.2	64.1	61.2	05.1		
	-	9:20	64.1	66.2	63.2			
		9:25	62.1	64.2	60.1			
					Min:	63.1		
					Max:	69.8		
					Average:	67.6		

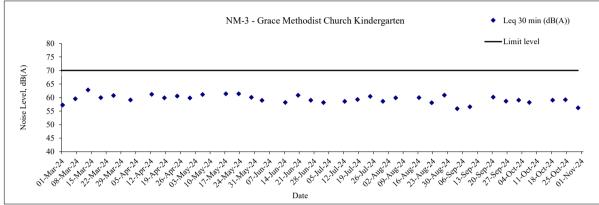
Construction Noise Monitoring Stations: Sheung Fung Street Customs Staff Quarters (NM-6)

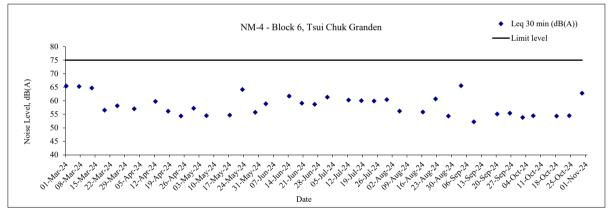
					dB(A)			
Date Wes	Weather	Start Time	Leq	L10	L90	Leq(30min)	With Free-Fiel Correction	
		10:05	67.0	68.5	66.5	68.0		
		10:10	68.5	70.0	67.0		71.0	
2 Oct 2024	Fine	10:15	67.9	68.4	66.4			
2 001 2024	Tine	10:20	67.7	68.3	66.2			
		10:25	68.2	69.7	67.8			
		10:30	68.3	69.8	67.9			
		9:45	70.6	72.1	69.1			
		9:50	69.6	71.1	68.1		72.2	
7 Oct 2024	Fine	9:55	69.1	70.6	67.6	60.2		
/ Oct 2024	rine	10:00	68.7	70.2	67.2	69.2		
		10:05	68.5	70.0	67.0			
		10:10	67.9	69.4	66.4			
	Fine	10:00	67.8	69.2	66.3	68.3	71.3	
		10:05	67.9	69.4	66.4			
19.0-4.2024		10:10	68.1	69.6	66.6			
18 Oct 2024		10:15	68.5	70.0	67.0			
		10:20	68.5	70.0	67.0			
		10:25	68.9	71.4	67.4			
		9:45	67.3	68.8	65.8	67.8	70.8	
		9:50	67.5	69.0	66.0			
24 Oct 2024	Fine	9:55	67.9	69.4	66.4			
24 Oct 2024		10:00	68.5	70.0	67.0			
		10:05	67.1	68.6	65.6			
		10:10	68.2	69.7	66.7			
		9:45	67.9	69.1	65.9			
		9:50	68.1	70.1	66.4			
30 Oct 2024	Fine	9:55	69.1	72.1	67.1	68.2	71.2	
30 Oct 2024	1 iiic	10:00	67.8	69.3	65.4	08.2	/1.2	
	ļ	10:05	68.2	70.5	66.5			
		10:10	68.0	70.6	66.8			
					Min:	67.8	70.8	
					Max:	69.2	72.2	
					Average:	68.3	71.3	

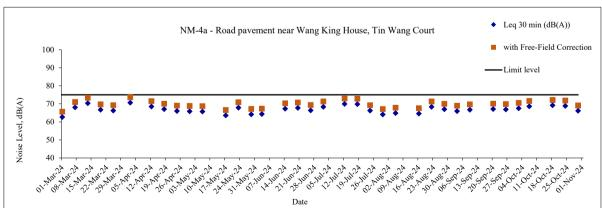


Construction Noise Monitoring Results











Construction Noise Monitoring Results

